

Harbor International Growth Fund

Summary Prospectus – March 1, 2024

Retirement Class HNGFX Institutional Class HAIGX Administrative Class HRIGX Investor Class HIIGX

Before you invest, you may want to review the Fund's prospectus, which contains more information about the Fund and its risks. You can find the Fund's prospectus and other information about the Fund online at *harborcapital.com/prospectus*. You can also get this information at no cost by calling 800-422-1050 or by sending an email request to funddocuments@harborcapital.com. If you purchase shares of the Fund through a financial intermediary, the prospectus and other information will also be available from your financial intermediary. The current prospectus and statement of additional information, dated March 1, 2024, as amended or supplemented from time to time, are incorporated by referenced into this summary prospectus and may be obtained, free of charge, at the website, phone number or email address noted above.

Investment Objective

The Fund seeks long-term growth of capital.

Fees and Expenses of the Fund

This table describes the fees and expenses that you may pay if you buy, hold and sell shares of the Fund. You may pay other fees, such as brokerage commissions and other fees to financial intermediaries, which are not reflected in the table and example below.

Annual Fund Operating Expenses (expenses that you pay each year as a percentage of the value of your investment)

	Retirement Class	Institutional Class	Administrative Class	Investor Class
Management Fees	0.75%	0.75%	0.75%	0.75%
Distribution and Service (12b-1) Fees	None	None	0.25%	0.25%
Other Expenses	0.10%	0.18%	0.18%	0.29%
Total Annual Fund Operating Expenses	0.85%	0.93%	1.18%	1.29%
Expense Reimbursement ¹	(0.08)%	(0.08)%	(0.08)%	(0.08)%
Total Annual Fund Operating Expenses After Expense Reimbursement ¹	0.77%	0.85%	1.10%	1.21%

The Advisor has contractually agreed to limit the Fund's operating expenses, excluding interest expense (if any), to 0.77%, 0.85%, 1.10%, and 1.21% for the Retirement Class, Institutional Class, Administrative Class, and Investor Class, respectively, through February 28, 2025. Only the Fund's Board of Trustees may modify or terminate this agreement.

Expense Example

This Example is intended to help you compare the cost of investing in the Fund with the cost of investing in other mutual funds. The Example assumes that you invest \$10,000 in the Fund for the time periods indicated. The Example also assumes that your investment has a 5% return each year and that the Fund's operating expenses remain the same. Although your actual costs may be higher or lower, under these assumptions, your costs would be:

	One Year	Three Years	Five Years	Ten Years
Retirement	\$79	\$263	\$464	\$1,042
Institutional	\$87	\$288	\$507	\$1,136
Administrative	\$112	\$367	\$641	\$1,425
Investor	\$123	\$401	\$700	\$1,549

Portfolio Turnover

The Fund pays transaction costs, such as commissions, when it buys and sells securities (or "turns over" its portfolio). A higher portfolio turnover may indicate higher transaction costs and may result in higher taxes when shares of the Fund are held in a taxable account. These costs, which are not reflected in the Annual Fund Operating Expenses or in the Expense Example, do affect the Fund's performance. During the most recent fiscal year, the Fund's portfolio turnover rate was 14%.

Principal Investment Strategy

The Fund invests primarily (no less than 65% of its total assets under normal market conditions) in equity securities, including common and preferred stocks, of foreign companies that the Subadvisor believes will experience growth and benefit from sustainable competitive advantages in their markets. The Fund may invest in companies of any size located in, or economically tied to, any country or region outside of the United States, including developed foreign and emerging markets. The Fund normally invests in at least three different countries outside of the United States. The Fund may invest in securities denominated in, and/or receiving revenues in, foreign currencies.

The Subadvisor primarily uses proprietary, fundamental research to seek to identify companies for investment that can exhibit sustained, above-average growth with attractive financial characteristics, such as superior profit margins and returns on invested capital. The Subadvisor normally evaluates these characteristics over a three- to five-year time horizon.

When evaluating individual companies for investment, the Subadvisor normally focuses on the following:

- **Opportunity:** The Subadvisor looks for companies that have identifiable and sustainable competitive advantages, which will enable the company to achieve above average growth rates. These competitive advantages include the degree to which there are barriers to entry in the market, the uniqueness of the company's product offerings, any enduring cost or technology advantages and the loyalty of the company's customers.
- **Execution:** The Subadvisor looks for companies that have management teams that are capable of capitalizing on the opportunities available to them. This analysis involves an assessment of the strength of the company's financial position, including its ability to fund growth opportunities internally through sufficiently attractive profit margins, and an assessment of the management team's actions, including how management chooses to put excess capital to work through reinvestment or acquisitions.
- Valuation: After assessing the growth opportunity and management team at each company being evaluated, the Subadvisor then compares the current stock price with the Subadvisor's view of the value of the company's future growth potential. The Subadvisor seeks to invest in companies which appear to be undervalued on this basis.

Summary Prospectus HARBOR INTERNATIONAL GROWTH FUND

In addition to the investment considerations outlined above, the Subadvisor considers governance matters and integrates social and environmental (collectively, "ESG") factors into the decisionmaking process when the Subadvisor believes they are material to the long-term sustainable growth prospects for a company. The Subadvisor utilizes in-house ESG-related research to enhance its evaluation of individual companies. The extent to which ESG considerations are incorporated into the evaluation of individual companies is based on the materiality of any particular matter to the long-term sustainability of the company's business, as determined by the Subadvisor. As a result, the key ESG considerations may vary depending on the industry, sector, geographic region or other factors and the core business of each company.

The Subadvisor may, from time to time and at its discretion, seek to hedge the value of a portion of the Fund's foreign currency exposure to attempt to preserve the value of the Fund's investments in U.S. dollar terms. However, the Subadvisor does not normally expect to hedge the Fund's foreign currency exposure.

The Subadvisor may sell or reduce the Fund's investment in a portfolio security if the Subadvisor detects a material diminution to either the company's growth opportunity or in the level of confidence the Subadvisor has in company management's ability to exploit that opportunity. The Subadvisor also regularly considers the company's valuation, and whether the current stock price has risen to a level that better reflects the Subadvisor's view of the company's future growth potential. However, the Subadvisor does not normally trade based upon short-term price movements, as it considers such moves to be poor predictors of long-term results.

Principal Risks

There is no guarantee that the investment objective of the Fund will be achieved. Stocks fluctuate in price and the value of your investment in the Fund may go down. This means that you could lose money on your investment in the Fund or the Fund may not perform as well as other investment options. Principal risks impacting the Fund (in alphabetical order after the first five risks) include:

Foreign Securities Risk: An investment in the Fund is subject to special risks in addition to those of U.S. securities. These risks include heightened political and economic risks, greater volatility, currency fluctuations, higher transaction costs, delayed settlement, possible foreign controls on investment, possible sanctions by governmental bodies of other countries and less stringent investor protection and disclosure standards of foreign markets. Foreign securities are sometimes less liquid and harder to value than securities of U.S. issuers. The securities markets of many foreign countries are relatively small, with a limited number of companies representing a small number of industries. If foreign securities are denominated and traded in a foreign currency, the value of the Fund's foreign holdings can be affected by currency exchange rates and exchange control regulations. The Fund's investments in foreign securities may also be subject to foreign withholding taxes.

Global economies and financial markets are becoming increasingly interconnected, and conditions and events in one country, region or financial market may adversely impact issuers in a different country, region or financial market.

Growth Style Risk: Over time, a growth oriented investing style may go in and out of favor, which may cause the Fund to underperform other equity funds that use different investing styles.

Emerging Market Risk: Foreign securities risks are more significant in emerging market countries. These countries may have relatively

unstable governments and less-established market economies than developed countries. Emerging markets may face greater social, economic, regulatory and political uncertainties. These risks make emerging market securities more volatile and less liquid than securities issued in more developed countries. Securities exchanges in emerging markets may suspend listed securities from trading for substantially longer periods of time than exchanges in developed markets, including for periods of a year or longer. If the Fund is holding a suspended security, that security would become completely illiquid as the Fund would not be able to dispose of the security until the suspension is lifted. In such instances, it can also be difficult to determine an appropriate valuation for the security because of a lack of trading and uncertainty as to when trading may resume.

Equity Risk: The values of equity or equity-related securities may decline due to general market conditions that are not specifically related to a particular company, such as real or perceived adverse economic conditions, changes in the general outlook for corporate earnings, changes in interest or currency rates or adverse investor sentiment generally. They may also decline due to factors that affect a particular industry or industries, such as labor shortages or increased production costs and competitive conditions within an industry. Equity securities generally have greater price volatility than fixed income securities.

Market Risk: Securities markets are volatile and can decline significantly in response to adverse market, economic, political, regulatory or other developments, which may lower the value of securities held by the Fund, sometimes rapidly or unpredictably. Events such as war, acts of terrorism, social unrest, natural disasters, recessions, inflation, rapid interest rate changes, supply chain disruptions, sanctions, the spread of infectious illness or other public health threats could also significantly impact the Fund and its investments.

ESG Factors Risk: The consideration of ESG factors by the Subadvisor and/or Advisor, as applicable, could cause the Fund to perform differently than other funds. ESG factors are not the only consideration used by the Subadvisor and/or Advisor, as applicable, in making investment decisions for the Fund and the Fund may invest in a company that scores poorly on ESG factors if it scores well on other criteria. ESG factors may not be considered for every investment decision.

Foreign Currency Risk: As a result of the Fund's investments in securities denominated in, and/or receiving revenues in, foreign currencies, the Fund will be subject to currency risk. Currency risk is the risk that foreign currencies will decline in value relative to the U.S. dollar or, in the case of hedging positions, that the U.S. dollar will decline in value relative to the currency hedged. In either event, the dollar value of an investment in the Fund would be adversely affected.

Geographic Focus Risk: The Fund may invest a substantial amount of its assets in securities of issuers located in a single country or geographic region. As a result, any changes to the regulatory, political, social or economic conditions in such country or geographic region will generally have greater impact on the Fund than such changes would have on a more geographically diversified fund and may result in increased volatility and greater losses.

Issuer Risk: An adverse event affecting a particular issuer in which the Fund is invested, such as an unfavorable earnings report, may depress the value of that issuer's stock, sometimes rapidly or unpredictably.

Preferred Stock Risk: Preferred stocks in which the Fund may invest are sensitive to interest rate changes, and are also subject to equity risk, which is the risk that stock prices will fall over short or extended periods of time. The rights of preferred stocks

Summary Prospectus HARBOR INTERNATIONAL GROWTH FUND

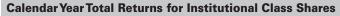
on the distribution of a company's assets in the event of a liquidation are generally subordinate to the rights associated with a company's debt securities.

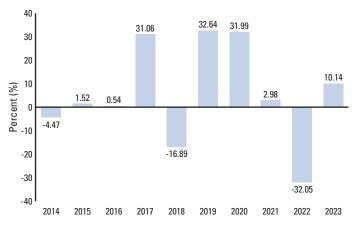
Selection Risk: The Subadvisor's judgment about the attractiveness, value and growth potential of a particular security may be incorrect, which may cause the Fund to underperform. Additionally, the Subadvisor and/or Advisor, as applicable, potentially will be prevented from executing investment decisions at an advantageous time or price as a result of domestic or global market disruptions, particularly disruptions causing heightened market volatility and reduced market liquidity, as well as increased or changing regulations. Thus, investments that a Subadvisor and/or Advisor, as applicable, believes represent an attractive opportunity or in which the Fund seeks to obtain exposure may be unavailable entirely or in the specific quantities or prices sought by a Subadvisor and/or Advisor, Advisor, as applicable, and the Fund may need to obtain the exposure through less advantageous or indirect investments or forgo the investment at the time.

Performance

Effective May 21, 2013, Baillie Gifford Overseas Limited ("Baillie Gifford") became the Fund's Subadvisor. Performance data prior to that date is not attributable to Baillie Gifford.

The following bar chart and tables are intended to help you understand the risks and potential rewards of investing in the Fund. The bar chart shows how the performance of the Fund's Institutional Class has varied from one calendar year to another over the periods shown. The table shows how the Fund's average annual total returns of the share classes presented compared to the returns of the Fund's benchmark index, which includes securities with investment characteristics similar to those held by the Fund. Please note that the Fund's past performance (before and after taxes) is not necessarily an indication of how the Fund will perform in the future. To obtain updated performance information please visit the Fund's website at *harborcapital.com* or call 800-422-1050.





During the time periods shown in the bar chart, the Fund's highest and lowest returns for a calendar quarter were:

	Total Returns	Quarter/Year
Best Quarter	26.14%	0.2 2020
Worst Quarter	-20.31%	Q1 2020

Average Annual Total Returns – As of December 31, 2023
--

		Annualized			
	One Year	Five Years	Ten Years	Since Inception	Inception Date
Harbor International Growth Fund					
Retirement Class[*] Before Taxes	10.25%	6.27%	3.73%	3.67%	03-01-2016
Institutional Class Before Taxes	10.14%	6.17%	3.66%	3.64%	11-01-1993
After Taxes on Distributions	10.25%	5.70%	3.34%	N/A	
After Taxes on Distributions and Sale of Fund Shares	6.22%	5.02%	3.00%	N/A	
Administrative Class Before Taxes	9.89%	5.91%	3.40%	5.45%	11-01-2002
Investor Class Before Taxes	9.73%	5.78%	3.28%	5.32%	11-01-2002
Comparative Index (reflects no deduction for fees, expenses or taxes))
MSCI All Country World Ex. U.S. (ND)^	15.62%	7.08%	3.83%	N/A	

* Retirement Class shares commenced operations on March 1, 2016. The performance attributed to the Retirement Class shares prior to that date is that of the Institutional Class shares. Performance prior to March 1, 2016 has not been adjusted to reflect the lower expenses of Retirement Class shares. During this period, Retirement Class shares would have had returns similar to, but potentially higher than, Institutional Class shares due to the fact that Retirement Class shares represent interests in the same portfolio as Institutional Class shares but are subject to lower expenses.

[^] Since Inception return not available since the index has not been in existence as long as the Fund.

After-tax returns are calculated using the historical highest individual federal marginal income tax rates and do not reflect the impact of state and local taxes. Actual after-tax returns will depend on a shareholder's individual tax situation and may differ from those shown. The after-tax returns shown are not relevant to tax-exempt shareholders or shareholders who hold their Fund shares through a tax-deferred arrangement, such as a 401(k) plan or individual retirement account. In some cases, average annual total return "After Taxes on Distributions and Sale of Fund Shares" may exceed the return "Before Taxes" and/or "After Taxes on Distributions" due to an assumed tax benefit for any losses on a sale of Fund shares at the end of the measurement period. After-tax returns are shown for Institutional Class shares only. After-tax returns for each of the Retirement, Administrative, and Investor Class of shares will vary.

Summary Prospectus HARBOR INTERNATIONAL GROWTH FUND

Portfolio Management

Investment Advisor

Harbor Capital Advisors, Inc.

Subadvisor

Baillie Gifford has subadvised the Fund since May 2013.

Portfolio Managers

The portfolio managers are jointly and primarily responsible for the day-to-day investment decision making for the Fund.



Iain Campbell Baillie Gifford

Mr. Campbell is a Portfolio Manager and member of the International All Cap Portfolio Construction Group at Baillie Gifford and has co-managed the Fund since 2013.



Joseph M. Faraday, CFA Baillie Gifford

Mr. Faraday is a Portfolio Manager and member of the International All Cap Portfolio Construction Group at Baillie Gifford and has co-managed the Fund since 2013.



Stephen Paice Baillie Gifford

Mr. Paice is a Portfolio Manager and member of the International All Cap Portfolio Construction Group at Baillie Gifford and has co-managed the Fund since 2022.



Sophie Earnshaw, CFA Baillie Gifford

Ms. Earnshaw is a Portfolio Manager and member of the International All Cap Portfolio Construction Group at Baillie Gifford and has co-managed the Fund since 2014.



Milena Mileva Baillie Gifford

Ms. Mileva is a Portfolio Manager and member of the International All Cap Portfolio Construction Group at Baillie Gifford and has co-managed the fund since 2022.



Alex Summers, CFA Baillie Gifford

Mr. Summers is a Portfolio Manager and member of the International All Cap Portfolio Construction Group at Baillie Gifford and has co-managed the fund since 2023.

Buying and Selling Fund Shares

Shareholders may purchase or sell (redeem) Fund shares on any business day (normally any day the New York Stock Exchange is open). You may conduct transactions by mail, by telephone or through our website.

Harbor Funds P.O. Box 804660 Chicago, IL 60680-4108
800-422-1050
harborcapital.com

Investors who wish to purchase, exchange or redeem shares held through a financial intermediary should contact the financial intermediary directly.

The minimum initial investment amounts are shown below. The minimums may be reduced or waived in some cases. There are no minimums for subsequent investments.

Type of Account	Retirement Class ¹	Institutional Class	Administrative Class ²	Investor Class
Regular	\$1,000,000	\$50,000	\$50,000	\$2,500
Individual Retirement Account (IRA)	\$1,000,000	\$50,000	N/A	\$1,000
Custodial (UGMA/UTMA)	\$1,000,000	\$50,000	N/A	\$1,000

¹ There is no minimum investment for (1) employer-sponsored group retirement or benefit plans (with more than one participant) that maintain accounts with Harbor Funds at an omnibus or plan level, including: (i) plans established under Internal Revenue Code Sections 401(a), 403(b) or 457, (ii) profit-sharing plans, cash balance plans and money purchase pension plans, (iii) non-qualified deferred compensation plans, and (iv) retiree health benefit plans; and (2) certain wrap or model-driven asset allocation program accounts for the benefit of clients of financial intermediaries, as approved by the Distributor.

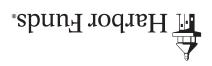
² Limited only to employer-sponsored retirement or benefit plans and financial intermediaries. There is no minimum investment for employersponsored retirement or benefit plans.

Tax Information

Distributions you receive from the Fund are subject to federal income tax and may also be subject to state and local taxes. These distributions will generally be taxed as ordinary income or capital gains, unless you are investing through a tax-deferred retirement account, such as a 401(k) plan or individual retirement account. Investments in tax-deferred accounts may be subject to tax when they are withdrawn.

Payments to Broker-Dealers and Other Financial Intermediaries

The Fund, the Advisor and/or its related companies have in the past and could in the future pay intermediaries, which may include banks, broker-dealers, or financial professionals, for marketing activities and presentations, educational training programs, conferences, the development of technology platforms and reporting systems and data or other services related to the sale of Fund shares and related services. These payments create a conflict of interest by influencing the broker-dealer or other intermediary and your sales representative to recommend the Fund over another investment. Ask your sales representative or visit your financial intermediary's website for more information.



111 South Wacker Drive, 34th Floor Chicago, IL 60606-4502

HESPINTG.0324

Summary Prospectus HARBOR INTERNATIONAL GROWTH FUND March 1, 2024

Investor Class	HIIGX
Administrative Class	HRIGX
Institutional Class	HAIGX
Retirement Class	HNGFX

